

CF Moto 450MT/IBEX

QUICK ASSEMBLY GUIDE | PANNIER RACK

FOR FULL INSTALLATION INSTRUCTIONS, PLEASE WATCH THIS VIDEO.

Tools Required

□ 10mm Wrench/Spanner

□ Ratchet + Extension

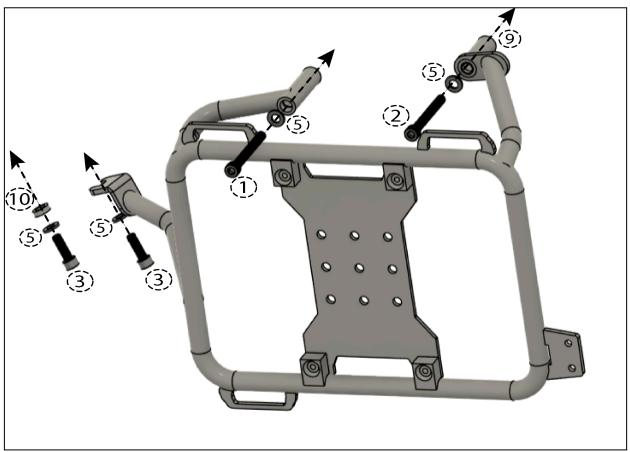
□ 5mm Allen Socket

6mm Allen Socket

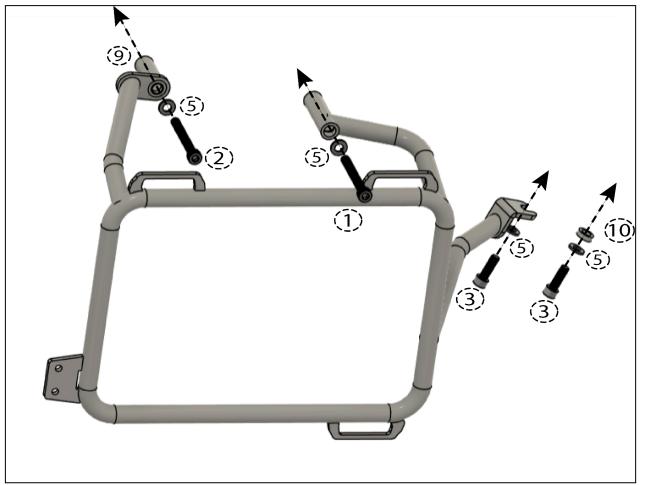
□ Blue Loctite (recommended)

| Number | QTY | Specifications | Torque (NM) |
|-----------|-----|----------------------|-------------|
| 1 | 2 | M8 x 80mm Allen Bolt | 23 |
| 2 | 2 | M8 x 70mm Allen Bolt | 23 |
| <u>3</u> | 4 | M8 x 25mm Allen Bolt | 23 |
| <u>4</u> | 4 | M6 x 20mm Allen Bolt | 10 |
| <u>5</u> | 8 | M8 Washer | - |
| <u>7</u> | 8 | M6 Washer | - |
| <u>8</u> | 4 | M6 Nyloc Nut | - |
| <u>9</u> | 2 | 50mm Spacer | - |
| <u>10</u> | 2 | Open Ended Spacer | - |

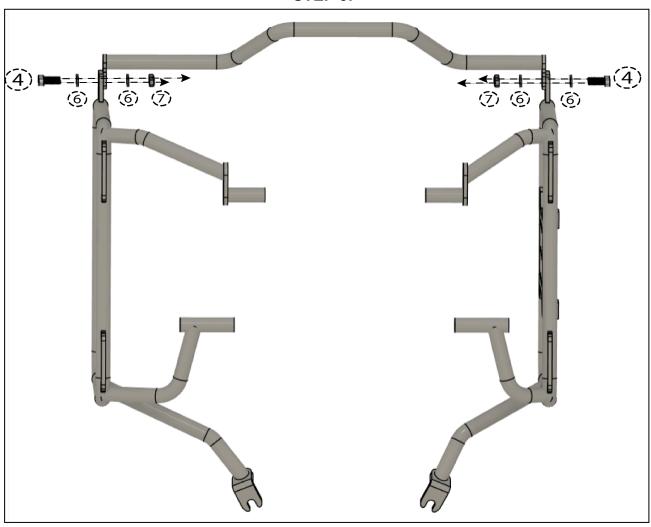
* PLEASE REFER TO THE OWNER'S (OR SERVICE) MANUAL FOR **OEM** TORQUE SPECIFICATIONS.*



STEP 2:



STEP 1:



STEP 3: